

PT-RMS In Line Mute Controller

The PT-RMS is designed to mute a wireless body-pack transmitter by push a button. Mute mode is programmable as ON/OFF, Momentary ON and Momentary OFF. This unit is compatible with all JTS wireless body-pack transmitters.

Parts Description

PT-RMS

MIC IN : Microphone Input Plug

2 SW IN: RMS SW Ø 2.5mm Remote Control Switch Plug

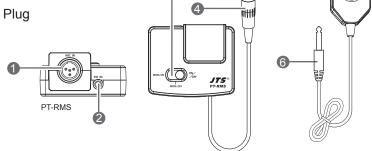
Operation Mode Setting Switch

4 4P MINI XLR Output Plug

RMS SW

6 MIC Mute Control Switch

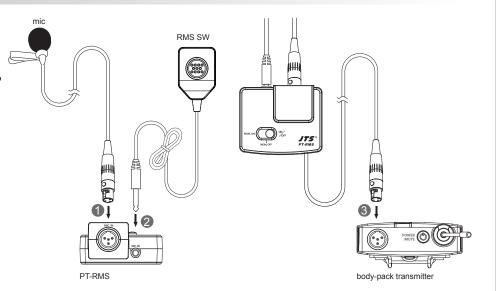
6 Ø 2.5mm Remote Control Plug



Instructions

Body-Pack Transmitter "Power Off"

- 1 Plug the microphone into MIC IN.
- 2 Plug RMS SW to SW IN and turn clockwise to the bottom.
- 3 Plug PT-RMS to the mic input on body-pack transmitter and turn on the power after connection.



Operation Setting

PT-RMS

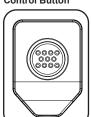
Mode Switch



ON/OFF:

MIC ON: Press RMS SW switch.
MIC OFF: Press RMS SW switch again.
*Press RMS SW switch to set MIC ON or OFF.

RMS SW Control Button



MOM. OFF

MIC OFF: Press and hold the RMS SW switch.
MIC ON: Release the RMS SW switch.

MOM. ON

MIC ON: Press and hold RMS SW switch.
MIC OFF: Release the RMS SW switch.

⚠ Note: When the operation mode is switched at ON/OFF mode, the MIC will be ON when turn on the power of body-pack transmitter.

Specifications

PT-RMS

INPUT	SW IN: 2.5mm stereo jack
	MIC IN: 4P Mini XLR(M)
OUTPUT	4P Mini XLR(F)
Operating Mode	ON/OFF \ MOM. OFF \ MOM. ON
Dimension(mm)	48.6*40.9*30.1mm
Cable Length	220mm

RMS SW

OUTPUT	2.5mm stereo plug	
Dimension(mm)	37.9* 22*17.1mm	
Switch	MIC ON / OFF	
Cable Length	1.5M	



RMS SW